

# selection wood burning stoves





## Contents

Page	02 - 09	Intro
Page	10 - 15	Piko
Page	16 - 21	Cubo
Page	22 - 25	Redoro
Page	26 - 35	Stovo
Page	36 - 39	Senso
Page	40 - 41	Sino
Page	42 - 43	Sino City
Page	44 - 45	Moro
Page	46 - 47	Noto
Page	48 - 55	Passo
Page	58 - 61	Piko H <sub>2</sub> O und Senso M H <sub>2</sub> O
Page	62 - 71	Specifications

Live and enjoy!

Fire. Heat. Atmosphere. Sensuality.

Quality of life. Fireplace magic.



SPECIAL
PEOPLE
HAVE
SPECIAL
DEMANDS





# And what are your demands?

People who like special things want to be surrounded by them and want to enjoy them. Our customers love and live with special things.

They have above-average demands.

Just like us.

#### Quality

... is not enough. For this reason, we offer special quality: via our perfectly trained employees, via technically sound production processes and by selecting only high-quality materials. We are committed every day afresh. To achieve what is remarkable.

#### Design

Our ambition is to create perfectly shaped wood burning stoves with a stylish design. Be it avantgarde trends or noble classics: our imagery should attract, enthuse, fascinate. We present fire with passion and a keen eye for detail.



#### Environment

We take responsibility for nature. As part of our product development and our production, we fulfil the strictest national and international norms. By doing so – figuratively speaking –

we set sustainable fire standards.

#### Innovation

The word 'innovation' comes from the Latin innovare, to renew. We don't interpret this as a renaissance of tradition, but as sustained development looking ahead to a changing future. Hydronic stoves with 65% water heat output, the compliance of the German Federal Emissions Ordinance and a large number of room air sealed stoves models are just a couple of examples of successful technical developments.

Visions, thinking outside the box and a high level of expertise are our basis for new ideas in technology and design for the future.

# Technology. Precision. Future.

The name Spartherm stands for innovative stove solutions which not only meet top demands in their design but are also high quality and long lasting. This quality philosophy runs through the entire process: from the idea to development and the meticulous production processes through delivery and service – all from one single source.

Spartherm is one of Europe's biggest producers of fireplace inserts, stoves and cassettes. Our employees' know-how is the accumulated experience of more than 30 years and they are committed to being the best in their daily work – each in his or her own particular area, but all with the same aim: perfect products and enthusiastic customers.

In two factories – on a total of around 35,000 m<sup>2</sup> of production space – we plan, develop and produce more than 55,000 units per year: with state-of-theart facilities, in efficient production processes, in top quality.

With a huge effort and lots of care, we also produce personal gems: in our manufacture, we fulfil the very special dreams of our customers – custom-made designs to meet every requirement.

The basis of our success? The high technical quality of the stoves combined with stylish design and consistent innovations in the area of combustion technology. That is the status quo and it will stay that way. That you can rely on it.













# "FORM UND FUNKTION SOLLTEN EINS SEIN"

Frank Lloyd Wright | Architekt

# "FORM AND FUNCTION SHOULD BE ONE"

Frank Llovd Wright | Architect








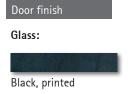


Piko S – Room sealed model (RLU) Terra

# Piko S Maximum fire purpose

Nominal heat output	5.9 kW
Efficiency	> 80 %
Heat output min/max	4.2 - 7.8 kW
Room heating capacity favourable approx.	165 m <sup>3</sup>
less favourable approx.	95 m³
unfavourable approx.	65 m <sup>3</sup>
Wood feed	1.8 kg/h























Piko M - RLA Terra with heat storage on top



Piko M - Room sealed model (RLU) Terra with heat storage on top

# Piko M A purist with elegance

## Technical data


Nominal heat output	5.9 kW
Efficiency	> 80 %
Heat output min/max	4,2 - 7,8 kW
Room heating capacity favourable approx.	165 m <sup>3</sup>
less favourable approx.	95 m³
unfavourable approx.	65 m <sup>3</sup>
Wood feed	1.8 kg/h















Piko L – RLA, Terra
With optional log store made from 8 mm solid
steel (log store can be attached at right or left
and is available in two different sizes)



Piko L - RLU, Terra - Room sealed model (RLU)

# Piko L The cube as inspiring form

## Technical data

Nominal heat output		5.9 kW
Efficiency		> 80 %
Heat output min/max		4.2 - 7.8 kW
Room heating capacity	favourable approx.	165 m³
I	ess favourable approx.	95 m³
ι	unfavourable approx.	65 m³
Wood feed		1.8 kg/h

Varnish:

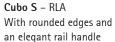
Nero Graphite Terra

Pearl

Piko L - RLA, Nero | incl. log store










Cubo S - Room sealed model (RLU)

# Cubo S Linear desing with rounded edges

Nominal heat output	5.9 kW
Efficiency	> 80 %
Heat output min/max	4.2 - 7.8 kW
Room heating capacity favourable approx.	165 m <sup>3</sup>
less favourable approx.	95 m³
unfavourable approx.	65 m <sup>3</sup>
Wood feed	1.8 kg/h















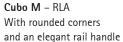















Cubo M - Room sealed model (RLU)

# Cubo M Proportions in balance

Nominal heat output	5.9 kW
Efficiency	> 80 %
Heat output min/max	4,2 - 7,8 kW
Room heating capacity favourable approx	x. 165 m <sup>3</sup>
less favourable appro	x. 95 m <sup>3</sup>
unfavourable appro	x. 65 m <sup>3</sup>
Wood feed	1.8 kg/h

























Cubo L - RLA With optional log store made from 8 mm solid steel (log store can be attached at right or left and is available in two different sizes)




Cubo L - Room sealed model (RLU)

# Cubo L Rounding off a

dream home

Wood burning stoves  $\square$ 

Nominal heat output	5.9 kW
Efficiency	> 80 %
Heat output min/max	4.2 - 7.8 kW
Room heating capacity favourable approx.	165 m³
less favourable approx.	95 m³
unfavourable approx.	65 m³
Wood feed	1.8 kg/h













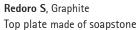















**Redoro S,** Nero Wooden rail handle and air adjustement lever

# Redoro S Fire pillar with heat storage element

#### Technical data

Nominal heat output	5,9 kW
Efficiency	> 80 %
Heat output min/max	4,2 - 7,8 kW
Room heating capacity favourable approx.	165 m³
less favourable approx.	95 m³
unfavourable approx.	65 m³
Wood feed	1,8 kg/h













Redoro M, Nero Ceramic glass top plate

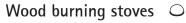
# Redoro M Well-rounded fire view from both sides

#### Technical data

Nominal heat output	5,9 kW
Efficiency	> 80 %
Heat output min/max	4,2 - 7,8 kW
Room heating capacity favourable approx.	165 m³
less favourable approx.	95 m³
unfavourable approx.	65 m³
Wood feed	1,8 kg/h











**Stovo S**, Terra with natural stone covering. Top plate only in stove colour

Technical data

Wood feed




**Stovo S**, Terra Recessed grip for opening the door

# Nominal heat output 5 kW Efficiency > 80 % Heat output min/max 3.5 - 6.5 kW Room heating capacity favourable approx. 165 m³ less favourable approx. 95 m³ unfavourable approx. 65 m³

1.5 kg/h













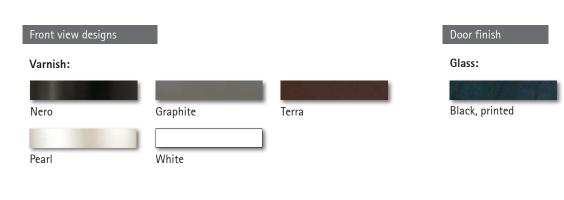
Stovo S plus, Terra incl. heat storage on top

Technical data



Stovo S plus, Graphite Recessed grip for opening the door

#### Nominal heat output 5 kW Efficiency 80 % Heat output min/max 3,5 - 6,5 kW Room heating capacity favourable approx. 165 m<sup>3</sup> less favourable approx. $95 \text{ m}^3$ unfavourable approx. 65 m<sup>3</sup>







Wood feed











1,5 kg/h









Stovo M, Graphite Recessed grip for opening the door

## Wood burning stoves ○

# Stovo M Stores heat, radiates cosiness

## Technical data

Nominal heat output	5 kW
Efficiency	> 80 %
Heat output min/max	3.5 - 6.5 kW
Room heating capacity favourable approx.	165 m³
less favourable approx.	95 m³
unfavourable approx.	65 m <sup>3</sup>
Wood feed	1.5 kg/h










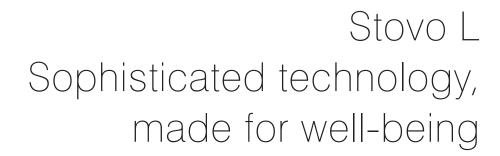


















**Stovo L**, Graphite side window

Nominal heat output	5 kW
Efficiency	> 80 %
Heat output min/max	3.5 - 6.5 kW
Room heating capacity favourable approx.	165 m <sup>3</sup>
less favourable approx.	95 m³
unfavourable approx.	65 m <sup>3</sup>
Wood feed	1.5 kg/h














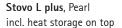















Stovo L plus, Nero

# Stovo L plus For an even better view on the mesmerizing flames

Nominal heat output	5 kW
Efficiency	80 %
Heat output min/max	3.5 - 6.5 kW
Room heating capacity favourable approx.	165 m³
less favourable approx	. 95 m³
unfavourable approx	65 m <sup>3</sup>
Wood feed	1.5 kg/h























Senso S - RLA, Graphite Non-room sealed model with stainless steel door handle (Standard handle in black)



Senso S - Room sealed model (RLU) Nero | Nero

## Wood burning stoves ○

## Senso S Powerful and versatile

### Technical data

Nominal heat output		7 kW
Efficiency		> 80 %
Heat output min/max		4.9 - 9.1 kW
Room heating capacity	y favourable approx.	186 m³
	less favourable approx.	120 m³
	unfavourable approx.	82 m³
Wood feed		2.1 kg/h



Door finish

Glass:


Black, printed

Natural stone:

All-over black printed

Glass:

glass









Senso L, Terra with stainless steel door handle



Senso L With optional heat storage on top Lateral steel covering plates filled with heat storage mass

Pearl

## Wood burning stoves ○

## Senso L A true oasis of tranquillity

### Technical data

Nominal heat output		7 kW
Efficiency		80 %
Heat output min/max		4.9 - 9.1 kW
Room heating capacity	favourable approx.	186 m³
I	less favourable approx.	120 m³
ι	unfavourable approx.	82 m³
Wood feed		2.1 kg/h


















Stainless steel (top plate Nero)





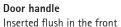
Door finish

Natural stone:











**Sino L,** Sandstone Air adjustment lever



Cover open Inner view


## Wood burning stoves ○

## Sino L Perfect in form and function

### Technical data

Nominal heat output		7 kW
Efficiency		> 78 %
Heat output min/max		4.9 - 9.1 kW
Room heating capacity	favourable approx.	186 m³
	less favourable approx.	120 m <sup>3</sup>
	unfavourable approx.	82 m³
Wood feed		2.2 kg/h





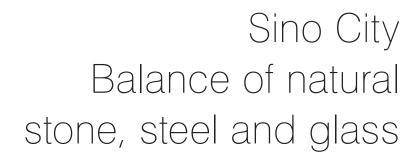
Door finish

Glass:

Black, printed









Sino City, Soapstone Elegant top plate



Sino City, Soapstone Rail handle, Stainless steel (Standard handle is black)

Nominal heat output	5 kW
Efficiency	> 80 %
Heat output min/max	3,5 - 6,5 kW
Room heating capacity favourable approx	. 165 m³
less favourable approx	. 95 m³
unfavourable approx	. 65 m³
Wood feed	1.5 kg/h





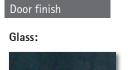








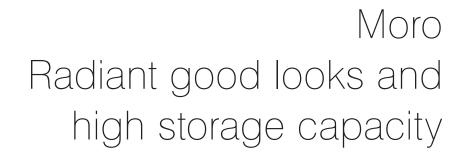




Black, printed










Moro, Soapstone Rail handle, Stainless steel (Standard handle is black)



Moro, Sandstone Caramello Lower compartment with soapstone cladding, optional available

Nominal heat output		5 kW
Efficiency		> 80 %
Heat output min/max		3.5 - 15.5 kW
Room heating capacity	favourable approx.	165 m³
1	less favourable approx.	$95 \text{ m}^3$
ı	unfavourable approx.	65 m <sup>3</sup>
Wood feed		1.5 kg/h



Door finish

Glass:

Black, printed





Noto, Sandstone Caramello Detail wood compartment



Noto, Soapstone Rail handle, Stainless steel (Standard handle is black)

## Wood burning stoves ○

## Noto The perfection of clean lines

### Technical data

Nominal heat output		7 kW
Efficiency		> 80 %
Heat output min/max		4.9 - 9.1 kW
Room heating capacity	favourable approx.	186 m³
	less favourable approx.	120 m³
	unfavourable approx.	82 m³
Wood feed		2.1 kg/h
















### Natural stone:





Sandstone Caramello

Door finish

Glass:











Passo XS, White Rail handle, Black

## Wood burning stoves O

# Passo XS Captivating beauty

### Technical data

Nominal heat output	5 kW
Efficiency	> 80 %
Heat output min/max	3.5 - 6.5 kW
Room heating capacity favourable approx.	165 m³
less favourable approx.	95 m³
unfavourable approx.	65 m <sup>3</sup>
Wood feed	1.5 kg/h















Pearl

White






Ground stainless steel

Stainless steel:



Glass:











**Passo S**, Terra Rail handle, Stainless steel

Nominal heat output		6.1 kW
Efficiency		80 %
Heat output min/max		4.3 - 7,9 kW
Room heating capacity	favourable approx.	165 m³
I	less favourable approx.	95 m³
ι	unfavourable approx.	65 m³
Wood feed		2.1 kg/h





Stainless steel:
Ground stainless steel
Black, printed





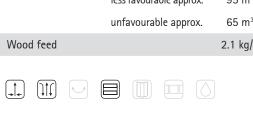




Passo M, White Rail handle, Stainless steel (Standard handle is black) incl. heat storage on top

## Passo M Elegantly packaged heat storage

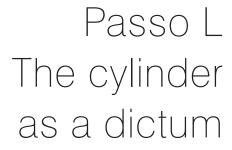
Nominal heat output	6.1 kW
Efficiency	80 %
Heat output min/max	4.3 - 7.9 kW
Room heating capacity favourable approx.	165 m³
less favourable approx.	95 m³
unfavourable approx.	65 m <sup>3</sup>
Wood feed	2.1 kg/h



Cover design			Door finish
Varnish:		Stainless steel:	Glass:
Nero	Graphite	Ground stainless steel	Black, printed
Terra	Pearl		
White			










**Passo L** Stainless steel Rail handle, Black

Nominal heat output		6.1 kW
Efficiency		80 %
Heat output min/max		4.3 - 7.9 kW
Room heating capacity	favourable approx.	165 m <sup>3</sup>
1	less favourable approx.	95 m³
l	unfavourable approx.	65 m <sup>3</sup>
Wood feed		2.1 kg/h





Stainless steel:

Ground stainless steel

Black, printed

## IMAGINE,

## YOUR WARM WATER COMES

## STRAIGHT FROM THE STOVE

Of course, not directly, just figuratively. The beautifully visible stove fire heats the "cold" water from the tank via the water heat exchanger integrated in the stove. Subsequently, the hot water is sent back to the tank. As such, the water in the house can be used locally either via the heating device, the underfloor heating or when having a bath/taking a shower.

In addition to heating up the water, the stove also gives off pleasant heat to the room.

Only 2.2 kg of firewood provide



in the tank (300L): +14.4 °C water temperature



shower: +7.4 mins at 39 °C water temperature



bath: 140 | at 39 °C water temperature



## H<sub>2</sub>O wood burning stoves

### A little firewood – huge benefits

With only 2.2 kg/h of firewood and a outside temperature of -15°C you can keep a living room of 72 m² in a KfW 70 house at 20 °C: the cosy heat of the stove makes it possible.

In addition, you can use the water heating exchanger to either:

- heat 300 l in the tank from 40 °C to 55.4 °C water temperature or
- shower for 7.4 mins at a water temperature of 39 °C or
- run one bathtub with 140 l water and a water temperature of 39 °C.

37%







**Piko** H<sub>2</sub>**O** Terra Elegant door handle

 $H_2O$  wood burning stoves  $\square$ 

## Piko H20 Perfect use of energy

### Technical data

Nominal heat output		7.9 kW
Efficiency		> 83 %
Heat output min/max		5.5 - 10.3 kW
Water heating contribution		4.6 kW
Room heating capacity favourable approx.		186 m³
I	less favourable approx.	145 m³
ı	unfavourable approx.	98 m³
Wood feed		2.3 kg/h

Varnish:

Nero Graphite Terra

Pearl

Door finish

Glass:

Black, printed










Senso M H<sub>2</sub>O, Glass | Pearl

Nominal heat output	7.9 kW
Efficiency	> 85 %
Heat output min/max	5.5 - 10.3 kW
Water heating contribution	5.0 kW
Room heating capacity favourable approx.	186 m³
less favourable approx.	145 m³
unfavourable approx.	98 m³
Wood feed	2.2 kg/h





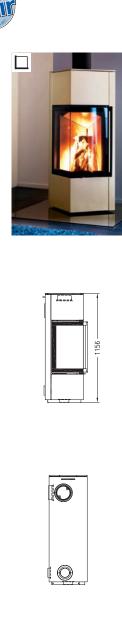


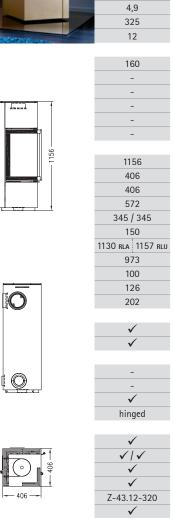




	olfgerechte Verbreitt	611	tot gov
	PERE∩E	RMANCE DATA	
		al heat output	kW
	Nomin	Efficiency	0/0
	Heat or	itput min/max	kW
		ratio air / H <sub>2</sub> 0	0/0
	<u> </u>	ratio air / H <sub>2</sub> 0	kW
	Room heating less		m <sup>3</sup>
		ent for approx.	m <sup>3</sup>
		urable approx.	m <sup>3</sup>
Elua gas		• • • • • • • • • • • • • • • • • • • •	
riue gas	mass flow with reference		g/s °C
NA: :	Flue gas tempera		
Minimum	conveyor pressure for nor		Pa
		WEIGHT	
	11	Steel	kg
	Heat stora	ge Side panels	kg
		Ceramic	kg
		Sandstone	kg
		Soapstone	kg
		storage on Top	kg
		ASUREMENTS	
		Overall height	mm
		Overall width	mm
		Overall depth	mm
		Door height	mm
		Door width	mm
		am. Flue collar	mm
	e tube – high nozz		mm
Pipe	e tube – high nozzl		mm
		on air intake Ø	mm
	eed air nozzle – height cer	rear connection	mm
ree	ed air nozzle – distance cer ground connection	on/distance to front	mm
		OPTIONS	
	Flue gas connection	n from the top	
F	lue gas connection		
		FUNCTIONS	
		Rotatable	۰
		Heat storage	
	Exte	rnal air intake	
		Door closure	
		/ APPROVALS	
		DIN EN 13240	
	1. BlmSchV.	/ 2. BlmSchV.	
Aa	achen/Munich/Rege	nsburg decree	
	DIBt* room air sea	aled operation	
	DIB	t approval No.	







Piko S

RLU

5,9

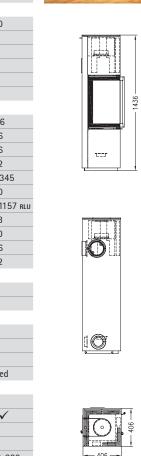
> 80

4,2 - 7,8

165


95

65





Piko M










Piko M

			<b>A</b> 358	<b>388</b>
		11119	-	
-12			-	
$\bigcirc$			-	
-			-	
	- 414 -		<del>†</del> 50 /	<b>→</b> 63
	- 260 -			
			14	36
		<u> </u>	<b>Q</b> 666	<b>3</b> 819
220			40	)6
6 9 1		l i		

 $\bigcirc$  small

B width



<b>v</b>
✓
-
✓
✓
hinged

✓
<b>√</b>   <b>√</b>
✓
✓
Z-43.12-320
✓
✓




Piko L

175

1436








Z-43.12-320

✓



VKF- No. (Swiss)

Art. 15 a B-VG test report (Austria)



Dimensions are for fixed steel versions \* DIBt = German Institute for Structural Engineering






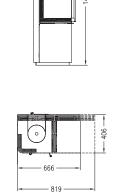


Bit 1	~ for good
PERFORMANCE DATA	
Nominal heat output	kW
Efficiency	0/0
Heat output min/max	kW
Output ratio air / H <sub>2</sub> O	0/0
Output ratio air / H <sub>2</sub> O	kW
Room heating less favourable approx.	m³
less convenient for approx.	m³
unfavourable approx.	m³
Flue gas mass flow with reference to nominal output	g/s
Flue gas temperature measured	°C
Minimum conveyor pressure for nominal heat capacity	Pa
WEIGHT	
Steel	kg
Heat storage Side panels	kg
Ceramic	kg
Sandstone	kg
Soapstone	kg
Heat storage on Top	kg
MEASUREMENTS	
Overall height	mm
Overall width	mm
Overall depth	mm
Door height	mm
Door width	mm
Diam. Flue collar	mm
<ul><li>Pipe tube – high nozzle – top outlet</li><li>Pipe tube – high nozzle – rear outlet</li></ul>	mm
•	mm
Combustion air intake Ø Feed air nozzle – height centre (ø = 100 mm) –	mm mm
rear connection Feed air nozzle – distance centre (ø = 100 mm) – ground connection/distance to front	mm
ground connection/distance to front OPTIONS	111111
Flue gas connection from the top	
Flue gas connection from the rear	
FUNCTIONS	
Rotatable	0
Heat storage	
External air intake	
Door closure	
TESTS / APPROVALS	
DIN EN 13240	
1. BlmSchV. / 2. BlmSchV.	
Aachen/Munich/Regensburg decree	
DIBt* room air sealed operation	





400
406
572
345 / 345
150
1270 RLA 1410 RLU
1113 RLA 1263 RLU
100
126
202
✓
✓
-
-
✓
hinged
,
<b>√</b>
<b>√</b>   √
<b>√</b>



260

- 666

 $\bigcirc$  small

(B) width

Cubo L with wood	
compartment	
RLU	
	Ī
5,9	
> 80	1000
4,2 - 7,8	L
-	
-	L
165	
95	
65	
4,9	
325	
12	
<b>A</b> 300 <b>B</b> 330	
-	
-	
-	

1436				
<b>O</b> 666 <b>O</b> 819				
406				
572				
345 / 345				
150				
1270 RLA 1410 RLI	J			
1113 RLA 1263 RLI	J			
100				
126				
202				
✓				
✓				
-				
-				



hinged



Redoro S

160

30

1502

404

404

805

335 / 335

150

1410

1253

100

127

202

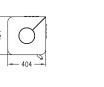
hinged

111

**√** 

tus	








Redoro M

210











hinged

Z-43.12-320

✓

DIBt approval No.

VKF- No. (Swiss)

Art. 15 a B-VG test report (Austria)

	Stovo S	Stovo S plus	Stovo M	Stovo L	Stovo L plus
	5,0 > 80 3,5 - 6,5 - - 165 95 65 4,71 273	5,0 80 3,5 - 6,5 - - 165 95 65 3,6 353 12	5,0 > 80 3,5 - 6,5 - - 165 95 65 4,71 273 12	5,0 > 80 3,5 - 6,5 - - - 165 95 65 4,71 273 12	5,0 80 3,5 - 6,5 - - 165 95 65 3,6 353 12
9 - 1 - 1 - 2 - 2 - 2 - 2 - 2 - 2 - 2 - 2	133 - - 175 175 - 1115 438 378 766 384 150 1100 990 100 115 185	145	196	125	132
	hinged	√ √ - √ hinged	✓ ✓ ✓ hinged	hinged	tors
438	✓ / ✓ / ✓ / ✓ / ✓ / ✓ / ✓ / ✓ / ✓ / ✓ /	- - - - - -	- 438 —	-438	500





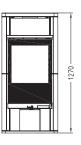


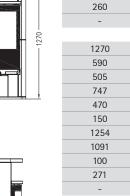
#### Senso M Senso S Senso I Sino L

gerechta verur				Senso S		H <sub>2</sub> O		Senso L	
			0	RLU			0	RLU	0
PERFOR	MANCE DATA								
Nomina	al heat output	kW		7,0		7,9		7,0	
	Efficiency	0/0		> 80		> 85		80	
Heat out	tput min/max	kW		4,9 - 9,1		5,5 - 10,3		4,9 - 9,1	
	ratio air / H <sub>2</sub> 0	0/0		-		37 / 63	<b>₩</b>	-	
	ratio air / H <sub>2</sub> 0	kW		-		2,9 / 5,0		-	
Room heating less f		m³	- 1 MA	186		186	P. 3365	186	
less convenie	nt for approx.	m³		120		145	9	120	
unfavou	urable approx.	m³		82		98		82	
Flue gas mass flow with reference t		g/s		6,12		6,2		6,7	
Flue gas temperat	ure measured	°C		260		250		317	-cib.
Minimum conveyor pressure for nom		Pa		12		12		12	
	WEIGHT								
	Steel	kg		120		180		165	
Heat storage	ge Side panels	kg		28		_		35	
	Ceramic	kg		-		_	To broad	-	
	Sandstone	kg		122		_		_	
	Soapstone	kg		165		250		233	
Heat st	torage on Top	kg		-		-		↑ 45 / → 45	
	ASUREMENTS	9			1309 —		1310 —	1 10 / 10	
	Overall height	mm	960	1096	5	1309	13	1310	TIL
	Overall width	mm		511		567		568	
	Overall depth	mm		420	<u> </u>	491		481	
	Door height	mm	123	650	123	706	123	706	
	Door width	mm	└┩ <u>┈┈┈</u> ╟	390	<u> </u>	467	<u> </u>	467	
Dia	m. Flue collar	mm		150		150		150	
Pipe tube – high nozzlo		mm		1056		1328		1304	
2 Pipe tube – high nozzle		mm		916		1161		1137	
	n air intake Ø	mm		100		100	Mond	100	[ F
Feed air nozzle – height cent	tre (ø = 100 mm) -	mm		158 RLA 228 RLU		276		272	
Feed air nozzle – height cent Feed air nozzle – distance cent ground connection	rear connection tre (ø = 100 mm) -	mm	bend	204		208		305	
ground connection	n/distance to front OPTIONS	111111		204		200		303	
Flue gas connection				$\checkmark$		$\checkmark$		✓	
Flue gas connection								<u> </u>	
True gas connection	FUNCTIONS			•		<b>'</b>		<b>,</b>	
	Rotatable	0		on request		_	<u> </u>	on request	<u> </u>
	Heat storage		[ L==	√		<u> </u>	<b>         </b>	on request ✓	
	rnal air intake		<del>' [ ] </del>	<b>─</b> ✓	<u> </u>	<b>─</b> ✓		<b>→</b>	
	Door closure			hinged		hinged		hinged	
	/ APPROVALS			IIIIgeu		iiiigeu		mingeu	
	OIN EN 13240			✓		✓		$\checkmark$	
	/ 2. BlmSchV.			<b>─</b> ✓/✓		<b>√</b> /√		<b>√</b> /√	
Aachen/Munich/Reger			20 10 10 10 10 10 10 10 10 10 10 10 10 10	<b>✓</b> / <b>✓</b>	262	<u> </u>		<b>▼ / ▼</b>	(
DIBt* room air sea				<b>✓</b>		V		V	
	t approval No.		511	Z-43.12-278	567	<del>-</del>	568	reguested	590
Art. 15 a B-VG test re				✓	JU/	<u> </u>		requested 🗸	. 330
				<b>✓</b>					
VKI	F- No. (Swiss)			V		-		-	









227









Sino City	Moro	Noto	Passo XS	Passo S
\$\circ\$  \text{FLU} \\ \begin{align*} 5,0 & > 80 & \\ 3,5 - 6,5 & \\ \text{-} & \\ \text{-} & \\ \text{165} & \text{95} \\ 65 & \\ 4,4 & \\ 335 & \\ 12 & \end{align*}	5,0 > 80 3,5 - 6,5 - - 165 95 65 3,9 337 11	7,0 > 80 4,9 - 9,1 - - 186 120 82 5,5 340 12	\$\\ \text{RLU}\$  \[ \frac{5}{0} \\ > 80 \\ \ \ \ \ \ \ \ \ \ \ \ \ \ \ \ \ \	RLU  6,1  80  4,3 - 7,9  -  165  95  65  5,8  312  12
210 245 - 1270 592 504 683 460 150 1255 1091 100 110	240 280 280 - 1298 589 496 632 541 150 1258 1070 100 98 346	210 245 - 1079 597 529 683 460 150 1078 919 100 135 361	125	160
hinged	hinged	- V Hinged	on request  hinged	
- requested	- requested	597	Z-43.12-364	e481 requested


Dimensions are for fixed steel versions \* DIBt = German Institute for Structural Engineering







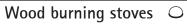
PERFORMANCE DATA	
Nominal heat output	kW
Efficiency	0/0
Heat output min/max	kW
Output ratio air / H <sub>2</sub> O	0/0
Output ratio air / H <sub>2</sub> O	kW
Room heating less favourable approx.	m³
less convenient for approx.	m³
unfavourable approx.	m³
Flue gas mass flow with reference to nominal output	g/s
Flue gas temperature measured	°C
Minimum conveyor pressure for nominal heat capacity	Pa
WEIGHT	
Steel	kg
Heat storage Side panels	kg
Ceramic	kg
Sandstone	kg
Soapstone	kg
Heat storage on Top	kg
MEASUREMENTS	
Overall height	mm
Overall width	mm
Overall depth	mm
Door height	mm
Door width	mm
Diam. Flue collar	mm
Pipe tube – high nozzle – top outlet	mm
Pipe tube – high nozzle – rear outlet	mm
Combustion air intake Ø	mm
Feed air nozzle – height centre (ø = 100 mm) – rear connection	mm
Feed air nozzle – distance centre (ø = 100 mm) – ground connection/distance to front	mm
OPTIONS	
Flue gas connection from the top	
Flue gas connection from the rear	
FUNCTIONS	
Rotatable	•
Heat storage	
External air intake	
Door closure	
TESTS / APPROVALS	
DIN EN 13240	
1. BlmSchV. / 2. BlmSchV.	
Aachen/Munich/Regensburg decree	
DIBt* room air sealed operation	
DIBt approval No.	
Art. 15 a B-VG test report (Austria)	
VKF- No. (Swiss)	





✓

✓









### Rail handles



Steel / Black<sup>1</sup>

Stainless steel



<sup>&</sup>lt;sup>1</sup> Standard delivered condition

#### Optional "S-Thermatik Mini"

#### The compact combustion controller for stoves

Operating with the same precision as the S-Thermatik Pro, the S-Thermatik Mini controls the primary and secondary air supply via a rotating slide for optimum combustion. The user can switch manually between automatic and manual mode via a rotary knob. The stove can thus still be operated safely if a power failure occurs. Instead of a display the S-Thermatik Mini has a function indicator lamp which is mounted on the front of the stove where it can be easily seen.

#### Scope of supply:

- Control box
- Flue gas temperature sensor
- Door contact switch
- Servomotor and rotating slides
- Mains adapter
- Function indicator lamp

All components are installed in the stove and connected up. The appliance is already configured and is supplied ready to plug in.



Designs	Functio	on		(	optional Rotat	ability (0'	eat storas	al heat sta	ious Copt.
			ALA	RILL	Rota	106	later	Addin	io. 40
Piko	S	S. 10	+	$\mathfrak{I}\mathfrak{l}$					
	M	S. 12	+	$\mathfrak{I}\mathfrak{l}$					
	L	S. 14	+	$\mathfrak{I}\mathfrak{l}$					
Cubo	S	S. 16	++	$\mathfrak{I}\mathfrak{l}$					
	M	S. 18	++	$\mathfrak{I}\mathfrak{l}$					
	L	S. 20	+	$\mathfrak{I}\mathfrak{l}$					
Redoro	S	S. 22	+	TIT .					
	M	S. 24	++						
Stovo	S	S. 26	++						
	S plus	S. 28	++						
	M	S. 30	<b>+</b>						
	L	S. 32	<b>+</b>						
	L plus	S. 34	+	TIT.					
Senso	S	S. 36	+	$\mathfrak{I}\mathfrak{l}$	V				
	L	S. 38	<b>+</b>	$\mathfrak{I}\mathfrak{l}$	V				
Sino	L	S. 40	<b>+</b>		V				
Sino City		S. 42	+	[][[					
Moro		S. 44	<b>+</b>	$\mathfrak{I}\mathfrak{l}$					
Noto		S. 46	++						
Passo	XS	S. 48	++	<b>III</b>	$\bigcup$				
	S	S. 50	++	$\mathfrak{I}\mathfrak{l}$					
	M	S. 52	<b>+</b>	$\mathfrak{I}\mathfrak{l}$					
	L	S. 54	++	<b>III</b>					
Piko	H <sub>2</sub> 0	S. 58	++						$\bigcirc$
Senso	M H <sub>2</sub> 0	S. 60	++						$\bigcirc$

all logional date storate ational

## RLA (Non-room sealed operation)

This stoves are always provided with connection for the external combustion air intake, which can be used if required. They are not certified for room air sealed operation (Sealed air intake, exhaust pipe, door).

## RLU (Room sealed operation)

Stoves are certified by the DIBt for room air sealed operation. Sealed air intake, exhaust pipe and special door closure.

## □ Rotatable

Rotatable using the special from 90 up to 180 degrees. The position can be fixed to add fuel or for cleaning.

## Heat storage mass on top

Stoves that have storage mass in the housing to absorb heat during the combustion and to emit it to the room with a time delay after combustion end.

## Heat storage mass on side

Steel covering with gap for heat storage mass or natural stone covering as a heat storage mass.

## Extension

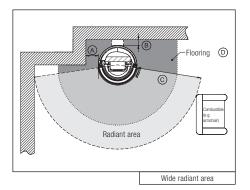
Stoves that can be equipped with additional modules, such as log stores or base drawer elements.

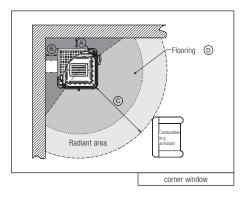
## $\bigcirc$ $H_2O$

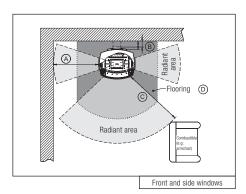
Stoves with an integrated water heat exchanger, which extracts heat from the hot flue gases and makes it available to the buffer of the central heating as additional energy.

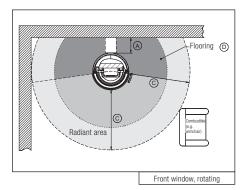
- 1 Steel cover with gap for heat storage medium
- 2 Natural stone cover as heat storage medium

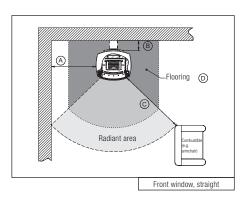
### Fire precautions











Stove	Distance from side wall		Distance from rear wall		Distance radiant area of window(s)		Dimensions of fireproof flooring			
	Α (	A (cm)		B (cm)		C (cm)		D (cm)		
	Combustible	Protection not needed	Combustible	Protection not needed	Combustible	Protection not needed	Length x width	Radius (of round floor covering)		
Piko										
Piko S / Piko S RLU	10	10	10	5	80	80	50 x 30	50		
Piko M / Piko M RLU	10	10	10	5	80	80	50 x 30	50		
Piko L / Piko L RLU	10	10	10	5	80	80	50 x 30	50		
Piko H <sub>2</sub> O	10	10	10	5	80	80	50 x 30	50		
Cubo										
Cubo S / Cubo S RLU	10	10	10	5	80	80	50 x 30	50		
Cubo M / Cubo M RLU	10	10	10	5	80	80	50 x 30	50		
Cubo L / Cubo L RLU	10	10	10	5	80	80	50 x 30	50		
Redoro										
Redoro S	10	10	10	5	80	80	50 x 30	50		
Redoro M	10	10	10	5	80	80	50 x 30	50		
Stovo										
Stovo S	31	20	16	5	80	80	50 x 30	50		
Stovo S plus	31	20	16	5	80	80	50 x 30	50		
Stovo M	31	20	16	5	80	80	50 x 30	50		
Stovo L	56	25	13	5	80	80	50 x 30	50		
Stovo L plus	64	25	13	5	80	80	50 x 30	50		
Senso										
Senso S / Senso S RLU	47	20	10 *	5	80	80	50 x 30	50		
Senso M H <sub>2</sub> O	10	10	10	5	80	80	50 x 30	50		
Senso L / Senso L RLU	45	10	15	5	80	80	50 x 30	50		
Sino										
Sino City / Sino City RLU	36	10	7	5	80	80	50 x 30	50		
Sino L	10	10	8	5	80	80	50 x 30	50		
Moro			,							
Moro / Moro RLU	35	20	20	5	80	80	50 x 30	50		
Noto										
Noto	15	15	20	5	80	80	50 x 30	50		
Passo										
Passo XS / Passo XS RLU	15	15	5	5	80	80	50 x 30	50		
Passo S / Passo S RLU	10	10	10	5	80	80	50 x 30	50		
Passo M / Passo M RLU	25	20	10	5	80	80	50 x 30	50		
Passo L / Passo L RLU	10	10	10	5	80	80	50 x 30	50		

<sup>\*</sup> The distance applies only in conjunction with a fire screen on the top plate, mounted behind the vertical flue gas pipe.

<sup>\*\*</sup> Values were not yet available at the time of printing.



Your specialist dealer:



Drugasar Ltd.
Deans Road, Swinton
Manchester M27 OJH, United Kingdom
Tel: +44 (0) 161 793 8700
Fax: +44 (0) 161 727 8057

E-mail: info@drufire.co.uk

www.drufire.co.uk

