





SUITES 2022



EVONIC FIRES GOING GREEN

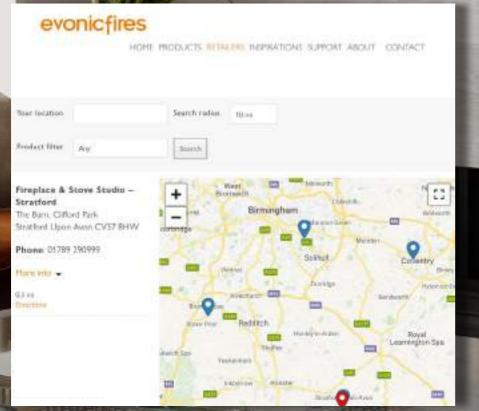
EXCELLENCE MADE IN BRITAIN

At Evonic Fires we firmly believe in manufacturing quality electric fires in the most ethical way possible. Once installed into your home, you can rest assured in the knowledge that your Evonic fire is being powered by one of the most sustainable and cost-effective energy sources available; electric, and the packaging for our fires is constructed using cardboard that is 100% recyclable, resulting in a robust and eco-friendly carton to ensure maximum protection.

At Evonic Fires, we pride ourselves on building award-winning electric fires to the highest possible standards. Using components sourced from leading UK suppliers and assembled entirely at our factory premises in Stratford-Upon-Avon, Evonic Fires strive to achieve excellence with every fire we despatch. If you have any queries once your order arrives, our dedicated sales and service teams are available for any aftercare assistance you may require.



RETAILER NETWORK



With our extensive network of dedicated retailers, it has never been easier to find the Evonic fire you are looking for. Our website features a detailed search engine to locate your nearest Evonic Fires stockist, and you can even narrow the search down to find particular ranges or models using our product filter tool.

www.evonicfires.co.uk/maptest/

evonicfires

8 - Retailer network

EXEMPLARY

CUSTOMER SERVICE

Our dedicated team work tirelessly to ensure we offer the highest calibre of customer service. The Evonic Fires sales department are always on hand to answer any queries you may have regarding our products before or after you make a purchase, and our knowledgeable service department will always have time to discuss any problems over the phone to ensure you are getting the best performance from your Evonic fire.



Alongside developing and manufacturing market leading fireplaces, the Evonic Fires team have been working hard to gain ISO certification throughout 2021. ISO stands for 'International Organisation for Standardisation', and gaining this certification means we have proven our services and processes to be world-class in their quality, safety, and efficiency. When purchasing an Evonic fire, customers can be confident in receiving a product built to the highest standard.

ISO 9001-2015

FINISH OPTIONS



Inglewood / Crenshaw / Imperium /
Bergen / Compton 1000 / Empire 2 / Compton 2



Canto 200 / Locanda 180 / Espire 150 / Murano / Mirada / Ellipse

12 - Finishes

REMOTE

CONTROL



The new Evonic Fires remote handset will now come as standard with all suite models. This simple hand-held control will allow customers to easily access their fireplaces main features, without having to manually pair the fire with their home Wi-Fi to a mobile device. Users can turn their fire **ON** or **OFF**, change animation (e-smart products only), dim their lighting effect, or turn their overbed illumination **ON** or **OFF**. Customers can also turn the heat feature **ON** to give their living space a steady boost of warmth.



15

14 - Remote control

E-SMART







- Fully remote controlled
- Brightness adjustment
- Overbed ON/OFF switch
- Turn your heat ON/OFF
- Dual animation selection
- Optional mood-lighting kit
- App control also available









Woodland logs



Silver birch logs



e-lluminate lighting kit



FEATURES

BESPOKE FUEL BED AND LOG SET





Each Evonic Fires model comes complete with a bespoke fuel bed and log set, chosen specifically by our design team to enhance the aesthetic of your fire.

SCHOTT® GLASS

SCHOTT® is a market leader in glass production, and their products encompass optical interference properties resulting in a high-grade finish. **SCHOTT Clear Float®** glass is produced using the float process, leading to glass that has perfectly flat and parallel surfaces. This is available on all models where **SCHOTT Clear Float®** is shown.



Please note: Evonic Fires prides itself on constant development and innovation. We therefore reserve the right to alter the specification of any Evonic product without formal notice. The images in this brochure are produced using photography and CGI. Although the utmost care has been taken to accurately portray our products, we always advise a viewing in person at an approved Evonic Fires retailer's showroom.



18 - **Dual Animations** 19

CANTO 200







- 1500mm flame effect
- 1500W heat output
- SCHOTT CLEAR FLOAT® front glass
- Remote included
- Woodland or silver birch log set
- e-smart cloud app controlled
- Dual animation selection

- Over-bed illumination
- Independent fuel bed settings
- Complimenting Soapstone or Sienna stepped side wings
- Three-sided glass model
- Woodwork available in 4 colourways
- **W** 1980mm x **D** 275mm x **H** 608mm





LOCANDA 175







- 1250mm flame effect
- 1500W heat output
- SCHOTT CLEAR FLOAT® front glass
- Remote included
- Woodland or silver birch log set
- e-smart cloud app controlled
- Dual animation selection

- Over-bed illumination
- Independent fuel bed settings
- Complimenting Soapstone or Sienna stepped side wings
- Three-sided glass model
- Woodwork available in 4 colourways
- **W** 1726mm x **D** 275mm x **H** 529mm





ESPIRE 150







- 1000mm flame effect
- 1500W heat output
- SCHOTT CLEAR FLOAT® front glass
- Remote included
- Woodland or silver birch log set
- e-smart cloud app controlled
- Dual animation selection

- Over-bed illumination
- Independent fuel bed settings
- Complimenting Soapstone or Sienna stepped side wings
- Three-sided glass model
- Woodwork available in 4 colourways
- **W** 1473mm x **D** 275mm x **H** 529mm












- 1500mm flame effect
- 1500W heat output
- **SCHOTT CLEAR FLOAT®** front glass
- Remote included
- Woodland or silver birch log set
- Rear and side feature lighting

- e-smart cloud app controlled
- Dual animation selection
- Over-bed illumination
- Independent fuel bed settings
- White & Oak finish
- **W** 2006mm x **D** 235mm x **H** 641mm



Our **Rivera** models feature hand-crafted oak wooden decorative side slats to compliment the clean, white finish. Rivera models also incorporate our **e-lluminate** feature lighting for an additional wow-factor, giving the fire a floating appearance.










- 1250mm flame effect
- 1500W heat output
- SCHOTT CLEAR FLOAT® front glass
- Remote included
- Woodland or silver birch log set
- Rear and side feature lighting

- e-smart cloud app controlled
- Dual animation selection
- Over-bed illumination
- Independent fuel bed settings
- White & Oak finish
- **W** 1752mm x **D** 235mm x **H** 641mm



Our **Rivera** models feature hand-crafted oak wooden decorative side slats to compliment the clean, white finish. Rivera models also incorporate our **e-Iluminate** feature lighting for an additional wow-factor, giving the fire a floating appearance.









- 1000mm flame effect
- 1500W heat output
- SCHOTT CLEAR FLOAT® front glass
- Remote included
- Woodland or silver birch log set
- Rear and side feature lighting

- e-smart cloud app controlled
- Dual animation selection
- Over-bed illumination
- Independent fuel bed settings
- White & Oak finish
- **W** 1500mm x **D** 235mm x **H** 641mm



Our **Rivera** models feature hand-crafted oak wooden decorative side slats to compliment the clean, white finish. Rivera models also incorporate our **e-lluminate** feature lighting for an additional wow-factor, giving the fire a floating appearance.









- 750mm flame effect
- 1500W heat output
- SCHOTT CLEAR FLOAT® front glass
- Remote included
- Woodland or silver birch log set
- Rear feature lighting

- e-smart cloud app controlled
- Dual animation selection
- Over-bed illumination
- Independent fuel bed settings
- White & Oak finish
- **W** 1245mm x **D** 260mm x **H** 1010mm



Our **Rivera** models feature hand-crafted oak wooden decorative side slats to compliment the clean, white finish. Rivera models also incorporate our **e-lluminate** feature lighting for an additional wow-factor, giving the fire a floating appearance.



MURANO







- 650mm flame effect
- 1500W heat output
- SCHOTT CLEAR FLOAT® front glass
- Remote included
- Woodland or silver birch log set
- e-smart cloud app controlled

- Dual animation selection
- Over-bed illumination
- Independent fuel bed settings
- Decorative base
- Woodwork available in **4** colourways
- **W** 1346mm x **D** 381mm x **H** 1150mm





MIRADA







- 1250mm flame effect
- 1500W heat output
- SCHOTT CLEAR FLOAT® front glass
- Remote included
- Woodland or silver birch log set
- e-smart cloud app controlled

- Dual animation selection
- Over-bed illumination
- Independent fuel bed settings
- Woodwork available in **4** colourways
- **W** 1460mm x **D** 280mm x **H** 815mm





IMPERIUM







- 640mm flame effect
- 1500W heat output
- SCHOTT CLEAR FLOAT® front glass
- Remote included
- Woodland or silver birch log set
- e-smart cloud app controlled
- Dual animation selection
- Over-bed illumination

- Independent fuel bed settings
- Soapstone or Sienna stepped side wings
- Three-sided glass model
- Woodwork available in **5** finishes
- Curved woodwork
- **W** 1120mm x **D** 270mm x **H** 512mm





CRENSHAW







- 1000mm flame effect
- 1500W heat output
- SCHOTT CLEAR FLOAT® front glass
- Remote included
- Woodland or silver birch log set
- e-smart cloud app controlled
- Dual animation selection

- Over-bed illumination
- Independent fuel bed settings
- Soapstone or Sienna stepped side wings
- Three-sided glass model
- Woodwork available in **5** finishes
- **W** 1500mm x **D** 355mm x **H** 511mm





INGLEWOOD







- 640mm flame effect
- 1500W heat output
- **SCHOTT CLEAR FLOAT®** front glass
- Remote included
- Woodland or silver birch log set
- e-smart cloud app controlled
- Dual animation selection

- Over-bed illumination
- Independent fuel bed settings
- Soapstone or Sienna stepped side wings
- Three-sided glass model
- Available in **5** finishes
- **W** 1120mm x **D** 310mm x **H** 514mm





ELLIPSE







- 1000mm flame effect
- 1500W heat output
- SCHOTT CLEAR FLOAT® front glass
- Remote included
- Woodland or silver birch log set
- e-smart cloud app controlled
- Dual animation selection
- Over-bed illumination

- Independent fuel bed settings
- Soapstone or Sienna stepped side wings
- Three-sided glass model
- Available in **4** colourways
- Curved woodwork
- **W** 1473mm x **D** 300mm x **H** 529mm





E-SMART







- Brightness adjustment
- Speed adjustment
- Turn your feature lighting on or off
- Drop-down animation selection
- Target room temperature display
- Adjustable temperature gauge
- Additional animations available
- Optional mood-lighting kit
- Remote control included









Woodland logs





Silver birch logs



FEATURES

BESPOKE FUEL BED AND LOG SET





Each Evonic Fires model comes complete with a bespoke fuel bed and log set, chosen specifically by our design team to enhance the aesthetic of your fire.

SCHOTT® GLASS

SCHOTT® is a market leader in glass production, and their products encompass optical interference properties resulting in a high-grade finish. **SCHOTT Clear Float®** glass is produced using the float process, leading to glass that has perfectly flat and parallel surfaces. This is available on all models where **SCHOTT Clear Float®** is shown.



Please note: Evonic Fires prides itself on constant development and innovation. We therefore reserve the right to alter the specification of any Evonic product without formal notice. The images in this brochure are produced using photography and CGI. Although the utmost care has been taken to accurately portray our products, we always advise a viewing in person at an approved Evonic Fires retailer's showroom.

VARIETY OF

FLAME DESIGN COLOURS



GILMOUR 10

















- 1500W heat output
- Woodland or silver birch log set
- e-smart cloud app controlled
- Choice of multiple flame effects
- Over-bed illumination
- Floating hearth

- Optional riser
- Remote Included
- White & soapstone surround
- Stepped side wings
- Vermiculite fuel bed
- **W** 1475mm x **D** 276mm x **H** 531mm

- 1500W heat output
- Woodland or silver birch log set
- e-smart cloud app controlled
- Choice of multiple flame effects
- Over-bed illumination
- Floating hearth

- Optional riser
- Remote Included
- White & soapstone surround
- Stepped side wings
- Vermiculite fuel bed
- W 1120mm x D 276mm x H 538mm





GILMOUR 6







BERGEN

Shown in **white** finish

1500W heat output







Tile options



- Woodland or silver birch log set Remote Included
 - White & soapstone surround
 - Stepped side wings
 - Vermiculite fuel bed
 - W 1120mm x D 276mm x H 712mm

- Optional riser
- - Woodland or silver birch logs
 - e-smart cloud app controlled
 - Choice of multiple flame effects

• **SCHOTT CLEAR FLOAT®** front glass

• Over-bed illumination

e-lluminate

- Grey or beige ceramic tiles
- Remote included
- Woodwork available in 5 finishes
- **W** 1475mm x **D** 355mm x **H** 615mm

- 1500W heat output
- e-smart cloud app controlled
- Choice of multiple flame effects
- Over-bed illumination
- Floating hearth

EVOFLAME







- Fully remote controlled
- Brightness adjustment
- Overbed ON/OFF switch
- Turn your heat ON/OFF
- Dual animation selection
- Optional mood-lighting kit
- App control also available









Woodland logs







AWARD-WINNING SINGLE FLAME EFFECT



Our award-winning Evoflame models boast one of the most authentic flame effects of any electric fire available. Finished with silver birch or woodland logs, and with a fuel bed decorated with realistic slate chippings, our Evoflame models come in a variety of size options to suit any living space. With an abundance of control options, ranging from a remote handset to Amazon Alexa, our fires couldn't be simpler to operate.

54 - **Evoflame** 55

COMPTON 1000







COMPTON 2







Tile options





- Feature side lighting
- Grey or beige ceramic tiles
 - Woodwork available in 5 finishes
 - **W** 1500mm x **D** 355mm x **H** 511mm

- 750/1500W heat outputs
- Glass side panels

Shown in white

- Woodland or silver birch log set
- e-smart cloud app controlled
- Remote included

- Feature side lighting
- Grey or beige ceramic tiles
- Woodwork available in 5 finishes
- **W** 1120mm x **D** 310mm x **H** 514mm

- 750/1500W heat outputs
- Glass side panels
- Woodland or silver birch log set
- e-smart cloud app controlled
- Remote included

56 - Evoflame

57

EMPIRE 2







MIDORI











- 750/1500W heat outputs
- Glass side panels
- Woodland or silver birch log set
- e-smart cloud app controlled
- Feature side lighting


- Remote included
- Grey or beige ceramic tiles
- Woodwork available in **5** finishes
- Curved woodwork
- **W** 1120mm x **D** 270mm x **H** 512mm

- 750/1500W heat outputs
- SCHOTT CONTURAN MAGIC® front glass
- Woodland or silver birch log set

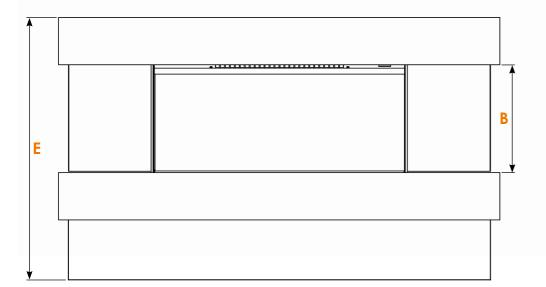
- e-smart cloud app controlled
- Remote included
- Available in black steel
- **W** 527mm x **D** 319mm x **H** 619mm

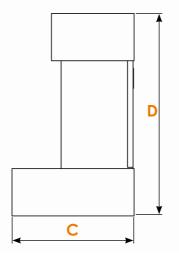
58 - Evoflame

SPECIFICATION



- A Total width
- B Opening height
- C Total depth
- D Height
- E Height with riser





MODEL	А	В	С	D	E
Canto 200	1982mm	356mm	275mm	529mm	N/A
Locanda 175	1726mm	355mm	275mm	529mm	N/A
Espire 150	1473mm	278mm	275mm	529mm	N/A
Rivera 200	2006mm	356mm	235mm	641mm	N/A
Rivera 175	1752mm	355mm	235mm	641mm	N/A
Rivera 150	1500mm	278mm	235mm	641mm	N/A
Rivera 125	1245mm	752mm	260mm	1010mm	N/A
Murano	1346mm	682mm	381mm	1150mm	N/A
Mirada	1460mm	355mm	280mm	815mm	N/A
Imperium	1120mm	272mm	270mm	512mm	N/A
Crenshaw	1500mm	261mm	355mm	511mm	N/A
Inglewood	1120mm	274mm	310mm	514mm	N/A
Ellipse	1473mm	278mm	300mm	529mm	N/A
Gilmour 10	1475mm	277mm	276mm	531mm	811mm
Gilmour 7	1120mm	285mm	276mm	538mm	818mm
Gilmour 6	1120mm	455mm	276mm	712mm	992mm
Bergen	1475mm	357mm	355mm	615mm	N/A
Compton 1000	1500mm	261mm	355mm	511mm	N/A
Compton 2	1120mm	274mm	310mm	514mm	N/A
Empire 2	1120mm	274mm	270mm	512mm	N/A
Midori	527mm	397mm	319mm	619mm	N/A







20**22** brochures

2022 will see Evonic Fires introduce a host of fantastic new products, which can be viewed in our new e-llusion, built-ins, and Insels & stoves brochures.

60 - Specification

evonicfires

1 Evonic House, Clifford Park, Clifford Lane, Stratford-upon-Avon, Warwickshire, CV37 8HW TEL: 01789 263868 | FAX: 01789 293080 www.evonicfires.co.uk sales@evonicfires.co.uk











