









EVONIC FIRES GOING GREEN


EXCELLENCE MADE IN BRITAIN

At Evonic we firmly believe in manufacturing quality electric fires in the most ethical way possible. Once installed into your home, you can rest assured in the knowledge that your Evonic fire is being powered by one of the most sustainable and cost-effective energy sources available; electric, and the packaging for our fires is constructed using cardboard that is 100% recyclable, resulting in a robust and eco-friendly carton to ensure maximum protection.

At Evonic, we pride ourselves on building award-winning electric fires to the highest possible standards. Using components sourced from leading UK suppliers and assembled entirely at our factory premises in Stratford-Upon-Avon, Evonic Fires strive to achieve excellence with every fire we despatch. If you have any queries once your order arrives, our dedicated sales and service teams are available for any aftercare assistance you may require.



RETAILER NETWORK



With our extensive network of dedicated retailers, it has never been easier to find the Evonic fire you are looking for. Our website features a detailed search engine to locate your nearest Evonic Fires stockist, and you can even narrow the search down to find particular ranges or models using our product filter tool.

evonicfires

REVOLUTIONARY IMMERSIVE FLAME EFFECT

Our e-llusion range boasts one of the most immersive fuel beds of any electric fire available today. Decorated with recycled glass crystals, vermiculite chippings and a log set that has been specifically selected to enhance the flame effect, our e-llusion models replicate the hypnotic visual aesthetic of a real fire.

evonicfires

UK PATENT APPLICATION GB 2017644.2



REMOTE CONTROL

The new Evonic remote handset will now come as standard with all built-in models. This simple handheld control will allow customers to easily access their fireplaces main features, without having to manually pair the fire with their home Wi-Fi to a mobile device. Users can turn their fire **ON** or **OFF**, change animation (e-smart products only), dim their lighting effect, or turn their overbed illumination **ON** or **OFF**. Customers can also turn the heat feature **ON** to give their living space a steady boost of warmth.



FLAME DESIGN OPTIONS



16 - Flame options

E-SMART CLOUD



- Brightness adjustment
- Drop-down animation selection
- Target room temperature display
- Adjustable temperature gauge
- Remote control included
- Optional mood-lighting kit









Woodland log set



Silver birch log set





FEATURES

BESPOKE FUEL BED & LOG SET





Each e-llusion model comes complete with a bespoke fuel bed and log set, chosen specifically by our design team to enhance the aesthetic of your fire and flame effect.

SCHOTT® GLASS

Our e-llusion range utilises the latest **SCHOTT®** bronze-tinted glass to enhance the clarity of your flame effect. **SCHOTT®** is a market leader in glass production and their products encompass optical interference properties allowing a significant reduction in surface reflections. Our Alisio models come with a choice of bronze-tinted front and side glass to enrich the colour of the flame effect, or customers can opt for **SCHOTT®** clear float front glass for a more pronounced view.



Please note: Evonic Fires prides itself on constant development and innovation. We therefore reserve the right to alter the specification of any Evonic product without formal notice. The images in this brochure are produced using photography and CGI. Although the utmost care has been taken to accurately portray our products, we always advise a viewing in person at an approved Evonic Fires retailer's showroom.

SIRUS







- 745mm flame effect
- e-llusion holographic flame effect
- 1500W heat output
- **SCHOTT®** clear float front glass
- Remote control included
- Tapered interior design

- Woodland log set
- e-smart cloud app controlled
- Fuel and over-bed illumination
- Choice of three optional MDF fascias
- Glass size **W** 745mm **H** 425mm





20 - **Sirus** 21







- 850mm flame effect
- e-llusion holographic flame effect
- 1500W heat output
- Available with bronze-tinted SCHOTT®
 glass or SCHOTT® clear float glass
- Eight pre-set flame designs

- Woodland or silver birch log set
- e-smart cloud app controlled
- Fuel and over-bed illumination
- Two or three sided conversion panels included
- Remote control included











- 1150mm flame effect
- e-llusion holographic flame effect
- 1500W heat output
- Available with bronze-tinted SCHOTT®
 glass or SCHOTT® clear float glass
- Eight pre-set flame designs

- Woodland or silver birch log set
- e-smart cloud app controlled
- Fuel and over-bed illumination
- Two or three sided conversion panels included
- Remote control included











- 1550mm flame effect
- e-llusion holographic flame effect
- 1500W heat output
- Available with bronze-tinted SCHOTT®
 glass or SCHOTT® clear float glass
- Eight pre-set flame designs

- Woodland or silver birch log set
- e-smart cloud app controlled
- Fuel and over-bed illumination
- Two or three sided conversion panels included
- Remote control included









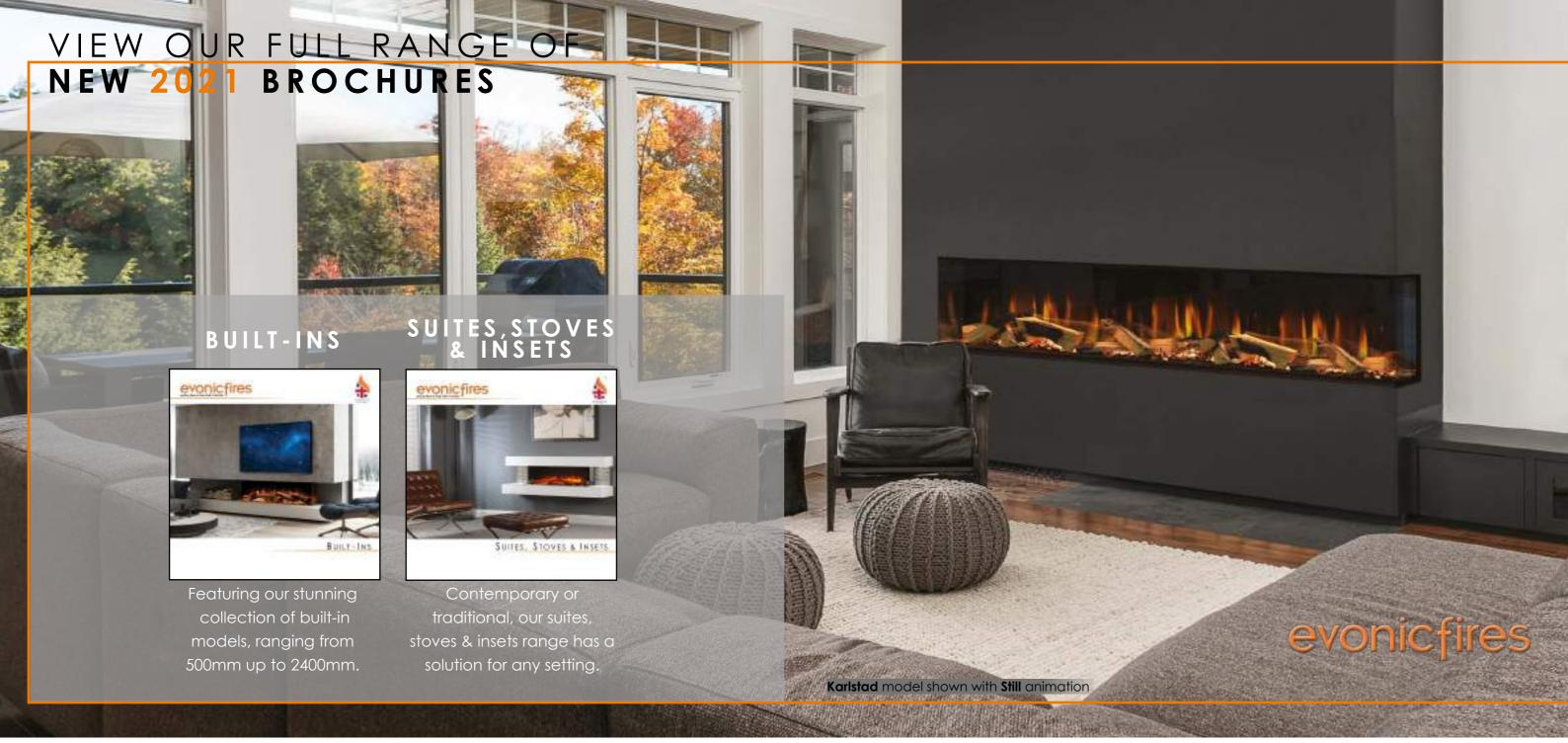


- 1850mm flame effect
- e-llusion holographic flame effect
- 1500W heat output
- Available with bronze-tinted SCHOTT® glass or SCHOTT® clear float glass
- Eight pre-set flame designs


- Woodland or silver birch log set
- e-smart cloud app controlled
- Fuel and over-bed illumination
- Two or three sided conversion panels included
- Remote control included



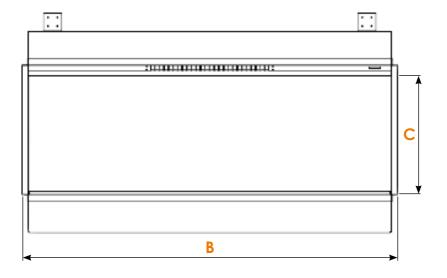


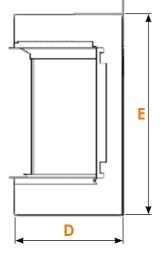


SPECIFICATION



- A Width excl. plaster kit
- B Width incl. plaster kit
- C Opening height
- D Depth excl. plaster kit
- E Height
- F Width with fascia (not shown)
- G Height with fascia (not shown)





For detailed specification drawings please scan the QR code



MODEL	A	В	С	D	E	F	G
Sirus	745mm	793mm	326mm	302mm	548mm	1145mm	700mm
Alisio 850	854mm	882mm	350mm	301mm	557mm	N/A	N/A
Alisio 1150	1154mm	1182mm	350mm	301mm	557mm	N/A	N/A
Alisio 1550	1554mm	1582mm	353mm	301mm	557mm	N/A	N/A
Alisio 1850	1852mm	1882mm	350mm	301mm	557mm	N/A	N/A



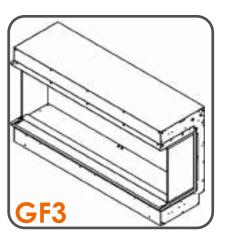


A single glass panel at the front of the appliance.



Glass Fronted 2

A glass panel at the front and one side piece of glass. The glass can be either side.



Glass Fronted 3

The standard configuration.

A glass panel at the front and both side pieces of glass.

evonicfires

1 Evonic House, Clifford Park, Clifford Lane, Stratford-upon-Avon, Warwickshire, CV37 8HW TEL: 01789 263868 | FAX: 01789 293080 www.evonicfires.co.uk sales@evonicfires.co.uk











